

A QUALITY HOT WATER SYSTEM IS DEFINITELY ONE OF THE MOST IMPORTANT THINGS YOU CAN HAVE IN YOUR HOME. AFTER ALL, ITS THE ENGINE ROOM OF YOUR BATHROOM.

At Reece, we want to make sure you get the right hot water unit for your lifestyle one that provides enough hot water for you and your family.

Recently, rising energy costs and an increased awareness of global warming have made the process of choosing a new hot water unit even more significant. That's why we put together this handy decisions guide. It's designed to help you select the perfect hot water system for your needs.

If you have any questions, one of our staff will be happy to walk you through the decision making process. Your local licensed plumber is also a valuable source of advice when considering which system is ideal for you.


CONTENTS

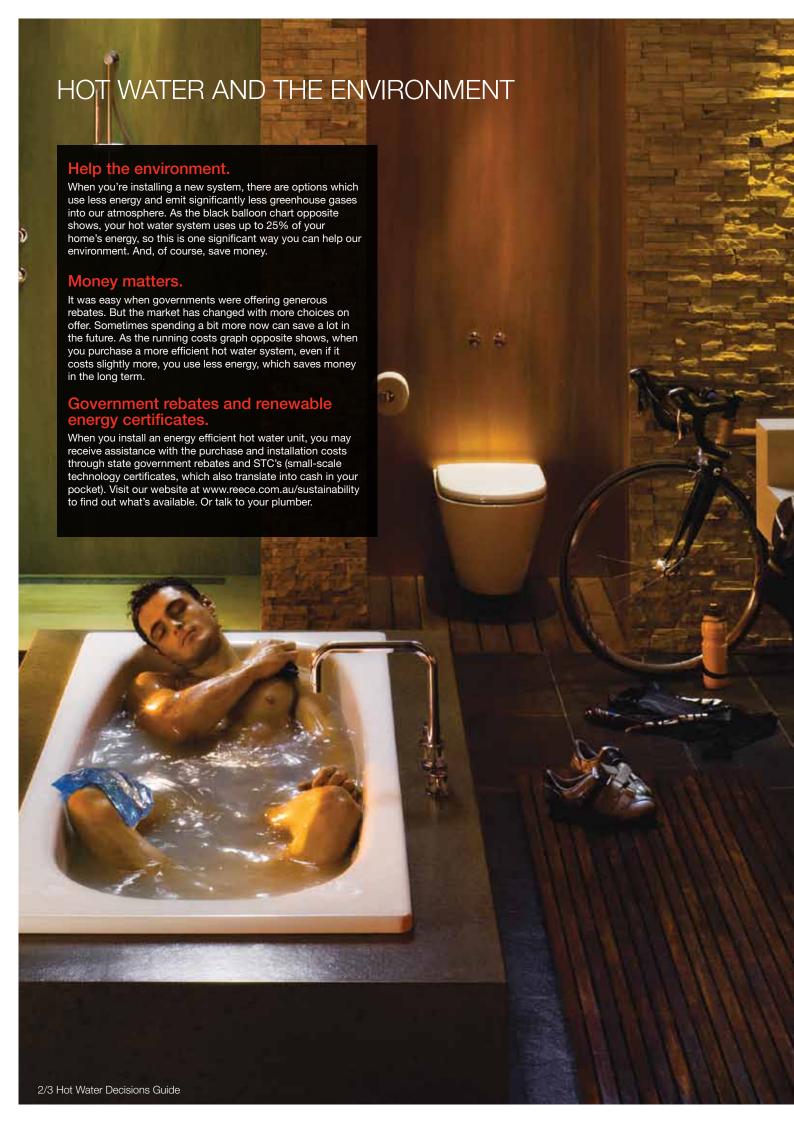
Page 02-03
Page 04-05
Page 06-07
Page 08-09
Page 10-11
Page 12-13
Page 14-15
Page 16-17
Page 18-19




Reece Product Quality Guarantee

All products enjoy a product replacement warranty. For full warranty details visit www.reece.com.au/productquality







CO² EMISSIONS PER YEAR BY HOT WATER SYSTEMS

T = Tonnes

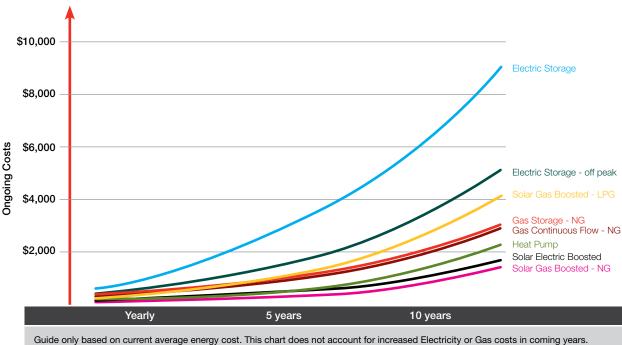
Hot water systems can account for 25% of household CO² emissions.

Replacing an Electric hot waiter unit with a Solar system or Heat Pump is equal to taking a car off the road in terms of carbon emissions.

Riedy/Milne/Reardon 2008, Your Home Technical Manual - Edition 4 - 6.5 HOT WATER SERVICE, pp197-204, Department of the Environment, Water, Heritage and the Arts, accessed 19th March 2010.

RUNNING COSTS

When choosing a hot water system, there are a number of factors you need to consider beyond the unit price. Installation costs can vary greatly for different types of hot water units. Ongoing running costs should also play a part in your purchase decision. As the following chart illustrates, environmentally friendly hot water systems will always save you money over the longer term.



THINGS TO CONSIDER WHEN CHOOSING A HOT WATER SYSTEM.

There are a number of important factors to determine the most appropriate hot water system for your home or apartment. The flow charts below is designed to highlight the key factors you should consider when selecting a hot water system.

1. WHAT TYPE OF HOT WATER UNIT DO I NEED?



*If your home is not currently connected to natural gas it can be beneficial to check if it is available in your area. Although there may be a high up-front cost to switch, your ongoing running costs will be lower over time. ** Please Note: The installation of Electric and 3 & 4 star Gas units may be prohibited in some states due to legislation. If unsure, check with your relevant local authorities.

2. WHAT SIZE UNIT DO YOU NEED?

Once you have decided on the type of unit you want you need to think about your water usage.

How many showers, baths and hot water washing loads does your family have daily?

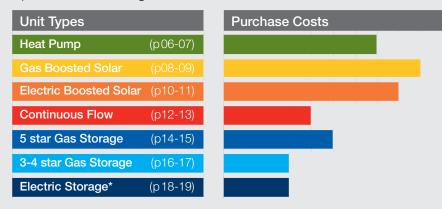
- 1 3 = Light
- 4 5 = Moderate
- 6 10 = Heavy

Keep this in mind as you go through the following product pages.

4/5 Hot Water Decisions Guide

3. COMPARE THE UNITS

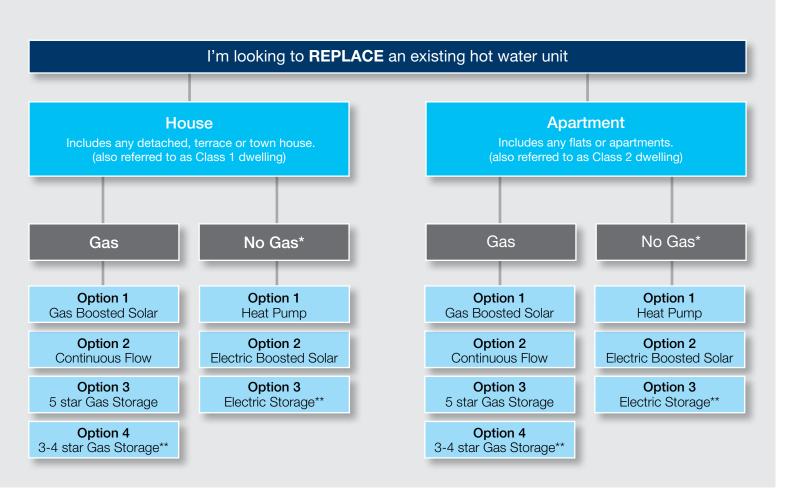
When comparing unit types, the length of each coloured bar represents how low or high the relative costs or emissions are.



The above chart is to be used as a guide only. Results vary depending on location and model types.

^{*} When installed on continuous tariff. Running costs significantly reduced when on off-peak tariff







Everhot 310 Integrated

The Everhot 310 litre Heat Pump delivers innovation at an affordable price.

- > 310L Capacity
- > Heats water to 60°C, which is available for immediate use.
- > Ground mounted installation (No solar panels)
- > Two piece, site integrated design
- > 7 Year Cylinder Warranty



Rheem MPi-325

The Rheem MPi-325 features 'Whisper Technology' for supremely quiet operation, and offers the convenience of a 2 piece design for easy handling, which is integrated on-site by only one tradesman.

- > Features 'Whisper Technology'
- > One person installation
- > Constant recovery





Heat Pump

Heat Pumps are a relatively new technology that are becoming very popular. They work by removing heat from the ambient air to warm water. Heat Pumps attract STC's and government rebates.

Heat Pumps are one of the most efficient hot water systems and they are a more environmentally friendly alternative to straight Gas and Electric storage systems. Heat Pumps are usually located at ground level and are approximately the same size as conventional hot water tanks. Like Solar, some Heat Pumps use an Electric booster to supply adequate hot water during periods of very cold weather.

Usage	Model	Code
Heavy	Rheem Heat Pump HDi 310	1300549
Heavy	Everhot 310 Integrated	1300899
Moderate	Everhot 325 Split	1300897
Moderate	Rheem Heat Pump MPi 325	1300617
Moderate	Dux Airoheat Subzero	1317834
Moderate	Rheem MPS-325 Split Heat	1300808
Moderate	Stiebel Eltron WWK300A	1309167

Everhot 325L Split System

Everhot Heat Pumps deliver the very latest technology at an affordable price. As one of the most efficient hot water systems, they are a more environmentally friendly alternative to straight Gas and Electric storage systems.

- > Everhot 270L, 325L & 410L Split System
- > Ground mounted installation (No solar panels)
- > Split design, allows the tank & heat pump module to be installed up to 4m's apart



Dux Airoheat

The Dux Airoheat Subzero is Australia's most highly awarded hot water system. It's the most efficient Heat Pump in its class and one of the quietest available. It is a single piece unit that requires no on-site assembly and easily replaces a standard Electric storage system.

- > No collectors on roof
- > Easy to install
- > Reduces energy usage
- > Environmentally friendly





No. of People	Storage Capacity (Litres)	Booster Element	Cylinder Warranty	Dimensions
2 to 6	310	3.6kw	5 years	1870 x 670 x 679
3 to 6	310	3.6kw	7 years	1870 x 670 x 679
1 to 4	325	3.6kw	7 years	1034 x 575 x 332
2 to 5	325	3.6kw	5 years	1631 x 638 x 863
2 to 5	250	No	5 years	1755 x 632 x 632
2 to 5	325	3.6kw	5 years	1034 x 575 x 332
2 to 5	300	3.6Kw	5 Years	1875 x 660

Apricus GLGB 315

The Apricus solar collector is a highly efficient thermal solar heating system. Taking advantage of the efficiency benefits provided by solar evacuated tubes, combined with heat pipes and glass wool insulation, representing the latest in thermal solar technology.

- > Reduces carbon emissions
- > Eligible for STC's and state government rebates
- > Flexible mounting and size options
- > Available in 400, 315, and 250 litres



Dux Sunpro Gas Continuous Boosted Solar

The award winning Dux Sunpro Gas automatically boosts on demand when Solar gain is insufficient using a 26L/min Continuous Flow booster. RECs values and rebates exist. Available in NG and LPG.

- > Most environmentally friendly hot water type
- > Lowest running cost hot water type
- > 26L/min boost helps you to stay in hot water
- > Award winning Solar
- > Available 250,315 and 400 litres





Solar systems use the sun's energy to heat water, so they are much better for the environment.

They are the cheapest hot water systems to run but generally have a higher initial purchase price. Their average payback period is 6 years. This means they can save you money over the life of the unit. All these Solar systems come with Gas or LPG boosters to supply adequate hot water during periods of low sunshine or very cold weather. Solar systems use collectors located on the roof and connected to a storage tank on the roof or at ground level. Ground level tanks are sometimes preferred because they provide a clean roofline. Solar systems attract STC's and state government rebates.

Usage	Model
Heavy	Rheem Loline 430
Heavy	Rheem Loline 340
Heavy	Dux Sunpro 315
Heavy	Apricus GLGB 400
Moderate	Rheem Premier Hiline 300
Moderate	Dux Sunpro 250
Moderate	Rinnai Sunmaster 5
Moderate	Rheem Premier Loline 270
Moderate	Rinnai Sunmaster 2
Moderate	Apricus GLGB 315
Moderate	Everhot 220
Light	Apricus GLGB 250
Light	Rheem Premier Hiline 180
Light	Rinnai Sunmaster 1

Everhot 220

Everhot Gas Boosted Solar systems use the sun's energy to heat water, so they are much better for the environment. We have an Everhot Gas Boosted Solar unit for everyone around the country, no matter where you live.

- > Enhanced Frost Protection
- > Continuous Flow Gas Boosted Solar enjoy endless, efficient hot water from the standard 20L/min gas booster or upgrade to a 26L
- > High Efficiency Solar Collectors 2 selective surface collectors to efficiently absorb energy from the sun



Rinnai Sunmaster

The Rinnai Sunmaster Solar split system is where only the Solar collector panels sit on the roof and the storage tank is located at ground level. A small pump circulates the water from the tank through the panels to collect the heat energy from the sun.



- > Gas and Electric boosted options
- > Streamlined appearance.

Rheem Premier Hiline

The Rheem Premier is a high performance roof mounted Solar solution that's ideal for more moderate climates.

- > Environmentally friendly
- > Minimal energy consumption
- > Freeze protection
- > High performance collectors



Rheem Loline

The Rheem Loline is the perfect solution for those that want Solar power, without a roof mounted storage tank.

- > Environmentally friendly
- > Minimal energy consumption
- > Large capacity system
- > Quick boosting
- > Ease of installation

No. of People	No. of Collectors	No. of Tubes	Tank Location	Storage Capacity (Litres)	Cylinder Warranty
4 to 6	3		Ground	410	5 years
3 to 6	2		Ground	325	5 years
4 to 7	2		Ground	324	5 years
4 to 6	0	44	Ground	445	10 years
2 to 5	2		Roof	300	6 years
4 to 6	2		Ground	259	5 years
4 to 5	2		Ground	270	5 years
2 to 5	2		Ground	270	5 years
3 to 5	1		Ground	175	5 years
2 to 5	0	30	Ground	343	10 Years
2 to 5	1		Ground	220	7 Years
1 to 4	0	22	Ground	274	10 Years
1 to 2	1		Roof	180	6 years
1 to 4	1		Ground	175	5 years



Dux Sunpro Electric Boosted Solar

Dux Sunpro Electric Boosted Solar is simple to install and provides high RECs values. Mid element makes for efficient boosting on those cloudy days.

- > Extremely efficient hot water
- > Lowest running cost hot water type (Electric)
- > Great for homes without Natural Gas connected



Rheem Loline

The Rheem Loline is the perfect solution for those that want Solar power, without a roof mounted storage tank.

- > Environmentally friendly
- > Minimal energy consumption
- > Large capacity system
- > Quick boosting
- > Ease of installation





Solar Electric Boosted

Solar systems use the sun's energy to heat water, so they are much better for the environment.

They are the cheapest hot water systems to run but generally have a higher initial purchase price. Their average payback period is 6 years. This means they can save you money over the life of the unit. All these Solar systems come with Electric boosters to supply adequate hot water during periods of low sunshine or very cold weather. Solar systems use collectors located on the roof and connected to a storage tank on the roof or at ground level. Ground level tanks are sometimes preferred because they provide a clean roofline. Solar systems attract STC's and state government rebates.

Usage	Wodel
Heavy	Rheem Loline 430
Heavy	Dux Sunpro 400
Heavy	Thermann GLEB 400
Moderate	Rheem Loline 340
Moderate	Dux Sunpro 315
Moderate	Thermann GLEB 315
Moderate	Rheem Premier Hiline 300
Moderate	Rinnai Sunmaster 8
Light	Rheem Loline 270
Light	Dux Sunpro 250
Light	Rheem Premier Hiline 180
Light	Thermann GLEB 250

Thermann

The best hotwater technology under the sun. Thermann Evacuated Tube Solar Hot Water systems.

Thermann Evacuated Tube Solar Hot Water systems provide high performance, reliability and efficiency you can count on. Passive sun tracking means more of the suns rays are converted to usable hot water throughout the entire day - reducing your power bills.

- > Easier to install with no need for lifting gear
- > Tank available separately so you can have hot water while you wait for the solar component to be installed
- > Available in 400, 315, 250 litre vitreous enamel tanks, with a variety of tube configurations



Rinnai Sunmaster

The Rinnai Sunmaster Solar split system is where only the Solar collector panels sit on the roof and the storage tank is located at ground level. A small pump circulates the water from the tank through the panels to collect the heat energy from the sun.



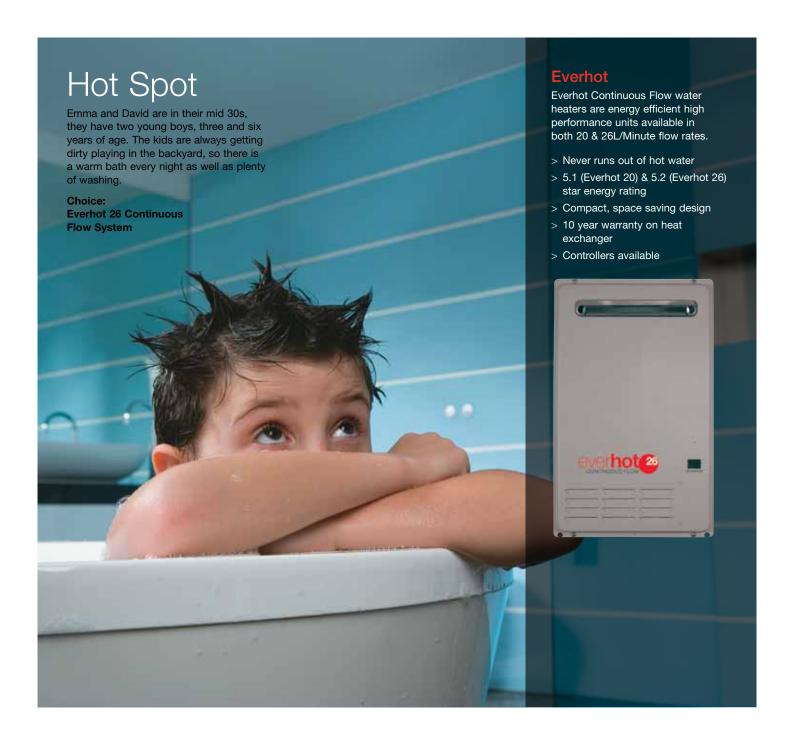
Rheem Premier Hiline

The Rheem Premier is a high performance roof mounted Solar solution that's ideal for more moderate climates.

- > Environmentally friendly
- > Minimal energy consumption
- > Freeze protection
- > High performance collectors



No. of People	No. of Collectors	No. of Tubes	Tank Location	Storage Capacity (Litres)	Cylinder Warranty
4 to 6	3		Ground	410	5 years
4 to 7	3		Ground	416	5 years
4 to 6	0	44	Ground	445	10 Years
2 to 4	2		Ground	325	5 years
3 to 5	2		Ground	324	5 years
4 to 6	0	30	Ground	343	10 Years
2 to 5	2		Roof	300	6 years
4 to 5	3		Ground	315	5 years
1 to 3	2		Ground	270	5 years
2 to 4	2		Ground	259	5 years
1 to 2	1		Roof	180	6 years
4 to 6	0	22	Ground	274	10 Years





Gas Continuous Flow hot water units heat water as required, so they never run out. They are sometimes referred to as instantaneous units.

Gas Continuous is a sensible method of water heating, because you only pay to heat the water you use. Possibly the biggest advantage of these units is that they are much smaller than storage systems, saving valuable space. They can be installed both externally or internally with a flue. Continuous Flow systems are rated by the volume of hot water they can produce per minute - usually 10 to 26 litres. The more hot water you use, the higher capacity unit you will require. Gas units generally require a large Gas supply line, potentially adding to the cost of installation.

Usage	Description	Code
Heavy	Everhot 26	1300786
Heavy	Rinnai Infinity 26	1320330
Heavy	Rheem 27	1312546
Heavy	Rinnai Infinity Plus 26	1320293
Heavy	Rheem 24	1305233
Moderate	Everhot 20	1300834
Moderate	Rinnai Infinity 20	1320242
Moderate	Rheem 20	1305230
Light	Rheem 18	1305227
Light	Rinnai Infinity 16	1320223
Light	Bosch HydroPower 16H	1305962
Light	Bosch Standing Pilot 16P	1301530

Rheem Continuous Flow

Rheem Continuous Flow offers a flow rate for every size home, from 18-27L. Remote temperature controllers enable greater control for family safety, and up to 40L/Minute is possible with Rheem's EZ Link system.

- > Never runs out of hot water
- > 5 star+ energy rating
- > Compact, space saving models
- > 10 year warranty on heat exchanger
- > Remote temperature controllers for extra safety
- > Rheem Flamesafe overheat protection
- > Rheem EZ Link system delivers up to 40L/minute



Bosch 16P Standing Pilot

- > Economical running costs
- > Environmentally Friendly water is heated only as required
- > Continuous hot water
- > Pilot Ignition no matches or power connection required to ignite unit
- > Compact design smaller than traditional storage water heaters
- > External Installation
- > Premium Warranties 10 year heat exchanger (part only) and 2 year parts and labour
- > Available in Natural Gas only



Rinnai Infinity

The Rinnai Infinity Continuous Flow systems are high performance units designed for significant users of hot water.

- > Never runs out of hot water
- > Compact, space saving design
- > 10 year warranty on heat exchanger
- > Indoor model available on the 26L model



Rinnai Infinity Plus

The Rinnai Infinity Continuous Flow systems are high performance units designed for significant users of hot water.

- > Never runs out of hot water
- > Compact, space saving design
- > 12 year warranty



Bosch HydroPower

- > Uses water flow to ignite burner
- > Compact design
- > External installation
- > 4.5+ star energy efficiency
- > Suitable for 1 2 bathroom homes
- > 2 year warranty on parts and labour
- > 10 year warranty on heat exchanger
- > Internal or External



No. of People	Energy Rating	Hourly Gas Consumption	Capacity (Litres/min)	Heat Exchanger Warranty	Dimensions HxWxD
4 to 6	5.2 stars	199 MJ/hr	26	10 years	565 x 350 x 205
4 to 6	5.8 stars	199 MJ/hr	26	10 years	530 x 350 x 194
4 to 6	5.8 stars	200 MJ/hr	27	10 years	600 x 350 x 215
4 to 6	6.1 stars	199 MJ/hr	26	12 years	503 x 355 x 202
4 to 6	5.3 stars	188 MJ/hr	24	10 years	565 x 350 x 205
3 to 4	5.1 stars	153 MJ/hr	20	10 years	520 x 350 x 160
3 to 4	5.9 stars	160 MJ/hr	20	10 years	530 x 350 x 194
3 to 4	5.2 stars	157 MJ/hr	20	10 years	520 x 350 x 160
2 to 3	5.2 stars	157 MJ/hr	18	10 years	520 x 350 x 160
2 to 3	6.2 stars	125 MJ/hr	16	10 years	530 x 350 x 194
2 to 3	5.0 stars	130 MJ/hr	16	10 years	936 x 460 x 265
1 to 3	4.3 stars	130 MJ/hr	16	10 years	936 x 460 x 265

Rheem Stellar

Rheem Stellar range offers fast 200L/hour recovery, and the unique SuperFlue design increases both efficiency and longevity, with a 10 year cylinder warranty.

- > Fast, high recovery - 200L/hour
- > High performance
- > 5 star energy rating
- > 10 year cylinder warranty
- > Stylish, modern design



Aquamax 390

Ideal for new homes the Aquamax 390 boasts a stainless steel cylinder and fast recovery. It's even solar compatible.

- > Fast recovery unit
- > Ideal for new homes
- > Solar compatible
- > Stainless steel cylinder
- > 5 star energy rating





(name) 5 star Gas Storage

Holding the highest energy efficiency star rating for Gas Storage, these units not only help save the environment, they'll also save you money.

Gas Storage systems store heated water at a constant temperature in an insulated tank, ready for use. The water is reheated by a Gas flame when the temperature falls below the thermostat setting. Internal and external models are available. Internal models require a flue. Their storage capacity and recovery rate determines how much hot water they can deliver per hour. Because Gas hot water systems heat much faster than Electric systems, they usually require a smaller tank to produce the same amount of hot water per hour.

Usage	Description	Code	People
Heavy	Rheem Stellar 360	1300750	3 to 6
Heavy	Dux Prodigy 360	1300792	4 to 7
Heavy	Aquamax 390	1309520	4 to 6
Moderate	Rheem Stellar 330	1300745	2 to 5
Moderate	Dux Prodigy 330	1300790	3 to 6
Moderate	Rheem 295	1312530	3 to 5
Light	Everhot 270	1305338	2 to 4
Light	Aquamax 270	1309534	2 to 4
Light	Rheem 265	1301170	2 to 4

All units listed above are for installation outdoors only. Indoor units are available on selected units. Speak to your Reece branch if you require your Gas storage unit to be located indoors.

Everhot 270

Holding one of the highest energy efficiency star ratings for Gas Storage, the Everhot 5 star units not only help save the environment, they'll also save you money.

- > Full Mains pressure at multiple taps
- > Natural and Propane gas models
- > 5 star energy rating
- > Compact design





Energy Rating	Hourly Gas Consumption	Storage Capacity (Litres)	First Hr Delivery (Litres)	Recovery rate at 45deg Rise (litres)	Cylinder Warranty	Dimensions HxWxD
5.0 stars	42 MJ/hr	160	360	200	10 years	1900 x 485 x 558
5.0 stars	42 MJ/hr	170	371	201	10 years	2045 x 491 x 585
5.0 stars	40 MJ/hr	155	390	185	10 years	1635 x 520 x 610
5.2 stars	42 MJ/hr	130	330	200	10 years	1600 x 485 x 558
5.0 stars	42 MJ/hr	135	333	198	10 years	1732 x 491 x 585
5.0 stars	30 MJ/hr	160	302	142	5 years	1922 x 485 x 556
5.0 stars	30 MJ/hr	135	270	135	7 years	1410 x 475 x 545
5.0 stars	33 MJ/hr	130	270	145	10 years	1415 x 475 x 585
5.0 stars	30 MJ/hr	130	272	142	5 years	1622 x 485 x 556

Everhot 320

Capable of delivering 320 litres of hot water in the first hour, the Everhot is ideal for the significant home water user.

- > Fast recovery
- > 3 star energy rating
- > Thermostat control
- > Mains pressure unit



Rheemglas

A range of economical Gas water heaters featuring Rheem's unique Rheemglas enamel, for long-lasting protection and service.

- > Indoor & outdoor
- > Mains pressure unit
- > Fast recovery
- > Adjustable thermostat
- > 3 star energy rating



Dux Prodigy 3 star

The Dux Prodigy Gas water heater combines an environmentally sound 3 star energy efficiency rating with a stylish and distinctive design.

- > Thermostat control
- > Rapid reheat
- > Dual handed connections
- > Indoor option available





(\land) 3 & 4 star Gas Storage

With low upfront costs, these units can be good replacements, however higher running fees over the long term may cost you more in the long run. They store heated water at a constant temperature in an insulated tank, ready for use. The water is reheated by a Gas flame when the temperature falls below the thermostat setting.

energy star rating system. The higher the star rating, the better the efficiency. Their storage capacity and recovery rate determines how much hot water they can deliver per hour.

Usage	Description	Code	People
Heavy	Everhot 320	1300785	3 to 5
Heavy	Rheemglas 170	1300730	3 to 5
Heavy	Dux Prodigy 170	1301015	4 to 6
Heavy	Rheem 4 Star 170L	1301121	3 to 5
Moderate	Rheem 4 Star 135L	1301116	2 to 4
Moderate	Rheemglas 135	1300725	2 to 4
Moderate	Dux Prodigy 135	1301013	3 to 5
Light	Rheem 4 Star 90L	1300720	1 to 3
Light	Rheemglas 90	1300720	1 to 3

All units listed above are for installation outdoors only. Indoor units are available on selected units. Speak to your Reece branch if you require your Gas storage unit to be located indoors.

** Please Note: The installation of 3 & 4 star Gas units may be prohibited in some states due to legislation. If unsure, check with your relevant local authorities.

Rheem 4 Star

Rheem 4 Star gas storage is the ideal replacement for old 3 Star units. The Rheem Hi-Temp thermostat ensures that consumers need less hot water than before, an important consideration with the gradual national rollout of 4 Star minimum energy requirements.

- > Higher temperature hot water at mains pressure
- > 3 capacities to suit every family size; 90L, 135L or 170L
- > 7 Year cylinder warranty
- > An easy and fast replacement for 3 star gas water heaters





Energy Rating	Hourly Gas Consumption	Storage Capacity (Litres)	First Hr Delivery (Litres)	Recovery rate at 45deg Rise (litres)	Cylinder Warranty	Dimensions HxWxD
3.0 stars	40 MJ/hr	160	320	160	7 years	1898 x 422 x 502
2.9 stars	40 MJ/hr	160	335	175	5 years	1915 x 425 x 500
3.0 stars	33 MJ/hr	170	305	135	7 years	1896 x 421 x 503
4.0 stars	27 MJhr	170	288	118	7 years	1858 x 422 x 502
4.3 stars	27 MJhr	135	252	117	7 years	1558 x 422 x 502
3.2 stars	35 MJ/hr	130	280	150	5 years	1615 x 425 x 502
3.0 stars	33 MJ/hr	135	270	135	7 years	1601 x 421 x 503
4.1 stars	25 MJhr	90	191	101	7 years	1158 x 422 x 502
3.4 stars	30 MJ/hr	85	210	125	5 years	1198 x 422 x 502



*Correct at time of publication.



In Electric storage hot water units, water is heated in an insulated tank by an electric element,like a giant kettle.

Units that are less than 160 litres generally recover continuously. These are suited to households where smaller amounts of hot water are used throughout the day rather than a large amount being required at one time. Systems greater than 160 litres capacity generally use off-peak electricity. With an off-peak system, water is heated overnight to provide adequate water for the following day, reducing your total electricity charges over that of a peak system. While Electric storage heaters are generally cheaper to purchase and install, they usually have the highest ongoing energy cost and are the least environmentally friendly option.

Usage	Model	Code
Heavy	Everhot 315	1300794
Heavy	Rheem Optima 400	1300585
Heavy	Dux Proflo 400	1300886
Heavy	Rheem Optima 315	1300076
Heavy	Rheemglas 315	1300067
Heavy	Dux Proflo 315	1300795
Moderate	Rheemglas 250	1300064
Moderate	Rheem Optima 250	1300550
Moderate	Dux Proflo 250	1300846
Light	Dux Proflo 160	1300841
Light	Rheemglas 160	1300055
Light	Rheemglas 125	1300044
Light	Dux Proflo 125	1300831
Light	Dux Proflo 80	1300821

*Due to Electric units being high carbon emitting units, some state bans exist with more to come.

Rheem Optima

A popular choice in Electric storage heaters, the Rheem Optima range is guaranteed to provide years of reliable service.

- > Mains pressure unit
- > Adjustable thermostat
- > Available in either single or twin element
- > 24hr hot water boosting
- > 10 year cylinder warranty



It is important to understand which Electricity tariff your hot water unit is connected to Domestic/Continuous Off Peak Water is heated throughout Water is only heated the day and night as at night required Cheaper to run More expensive to run Larger size storage Smaller unit can be capacity is required so hot selected as hot water water does not run out can be continually heated during the day throughout the day

Rheemglas

Featuring Rheem's unique Rheemglas enamel, and CFCfree insulation, the Rheemglas economical Electric storage range is ideal for large or small applications.

- > Mains pressure unit
- > Vitreous enamel lining
- > Available in either single or twin element
- > Off-peak system
- > Large capacity unit



Dux Proflo

Dux Proflo Electric storage units are reliable systems and dual handed plumbing makes them easy to install.

- > Mains connections
- > Adjustable thermostat




No. of People (continuous)	No. of People (off-peak)	Element*	No. of Elements*	Initial Delivery (Litres)	Cylinder Warranty	Dimensions HxWxD
4 to 6	2 to 4	3.6kw	1	324	8 years	1640 x 640 x 680
5 to 9	4 to 6	3.6kw	1	412	10 years	1840 x 690 x 755
8 to 13	5 to 8	3.6kw	1	416	7 years	1703 x 705
4 to 6	2 to 4	4.8kw	1	324	10 years	1640 x 640 x 705
4 to 6	2 to 4	4.8kw	1	324	7 years	1640 x 640 x 705
6 to 10	3 to 6	4.8kw	1	324	7 years	1754 x 617
3 to 5	1 to 3	4.8kw	1	270	7 years	1395 x 640 x 705
3 to 5	1 to 3	3.6kw	1	270	10 years	1395 x 640 x 705
5 to 8	2 to 4	3.6kw	1	259	7 years	1444 x 617
4 to 6	1 to 3	3.6kw	1	164	7 years	1317 x 532
2 to 4	N/A	3.6kw	1	165	7 years	1610 x 480 x 515
2 to 3	N/A	3.6kw	1	135	7 years	1340 x 480 x 515
3 to 5	N/A	3.6kw	1	128	7 years	1062 x 532
2 to 4	N/A	3.6kw	1	90	7 years	925 x 490



Once you have chosen your new hot water system you will need a professional to install it for you. Always use a licensed plumber and electrician and ensure that your system is serviced to manufacturer instructions. When installed and used correctly your hot water system should last up to 10 years.





Hot Tips

- Have your system installed near to the point where most hot water will be used. This will keep heat loss to a minimum as the hot water travels through the pipes.
- Continuous Flow systems with Electric hydro ignition use significantly less energy than pilot systems.
- If buying a Gas storage heater, choose a system within 5 or 6 star energy rating. These systems provide maximum efficiency.
- Insulate the first two metres of hot water pipes leading from the hot water system. Closed cell rubber insulation is recommended. Ensure the insulation remains dry to prevent heat loss.
- Use low flow showerheads or install flowrestricting valves to existing showerheads, reducing the total volume of water used.
- For Solar systems, collectors should face true north and need to be inclined correctly to catch the most sunlight. Also make sure your roof can support the weight of the system.
- Tempering valves, when adjusted to an outlet temperature not exceeding 50°C, may be used for temperature limiting to minimise the risk of scalding.



Call 1800 032 566 or visit www.reece.com.au for your nearest Reece branch.

